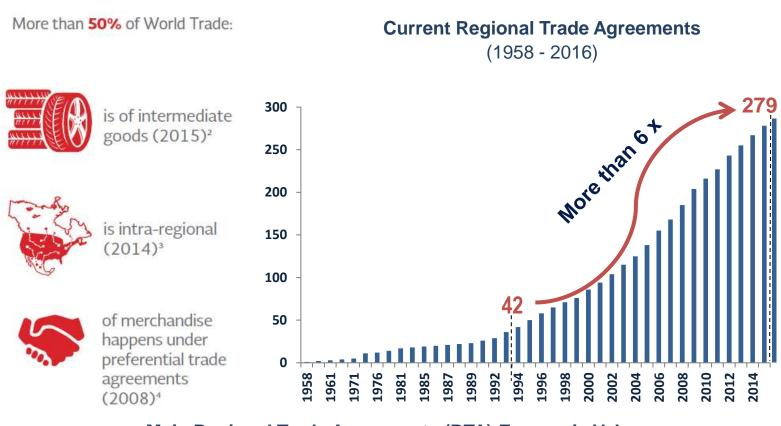


Retos y Oportunidades en un Entorno Externo Complicado

Jaime Serra Enero 12, 2017





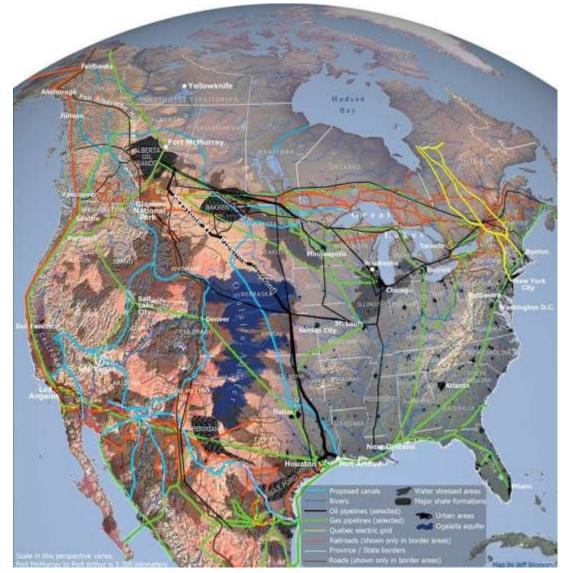
Main Regional Trade Agreements (RTA) Economic Value

(billion dollars, inhabitants, 2015)

RTA	Trade			Denulation
	World	Intra-Trade	GDP Population	
EU	12,295	7,800	16,300	509,668,361
NAFTA	5,792	2,400	20,731	484,287,818
ASEAN	2,530	609	2,574	666,348,000



From NAFTA to North American Union

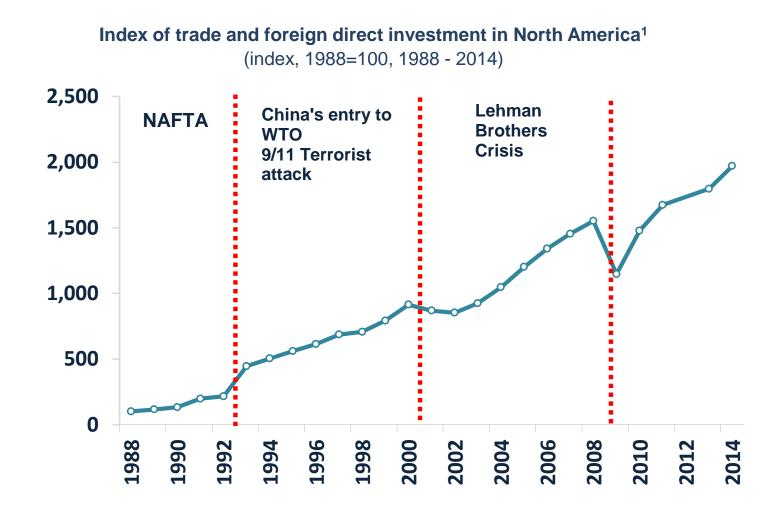


+ Open Skies August 2016

+ Cross Border Express Tijuana – San Diego December 2015

+ et Al.

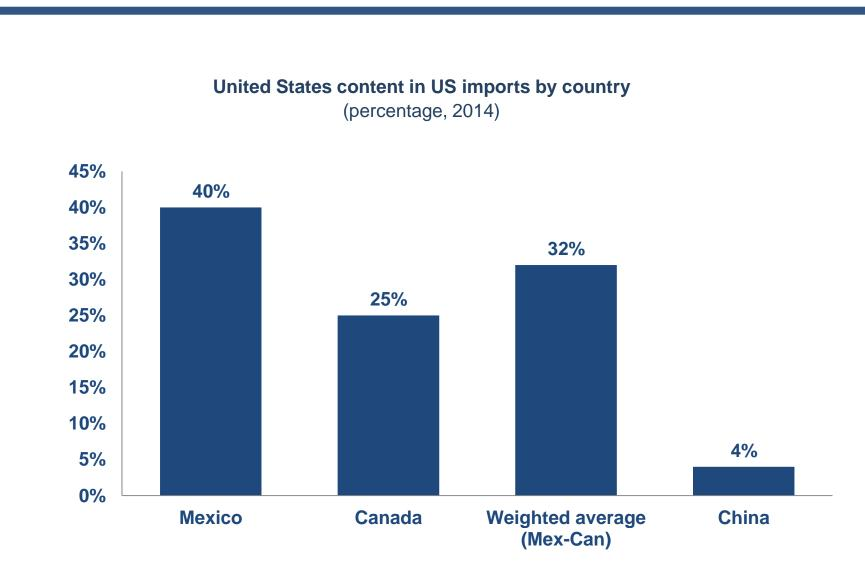




1/ The index of integration of Trade and Foreign Direct Investment in North America and the corresponding sub-indices comply with the following properties: existence, identity, invertibility, circularity, proportionality, and homogeneity.

Source: SAI Law & Economics with data from INEGI, Bank of Mexico, Ministry of Economy (SE), US Census Bureau, US Bureau of Economic Analysis and Statistics Canada.





Source: Koopman et al., 2010, "Give Credit Where Credit Is Due: Tracing Value Added in Global Production Chains", NBER Working Paper No. 16426.



Goods Trade Deficit of the United States of America by Country (billion dollars, 2014)

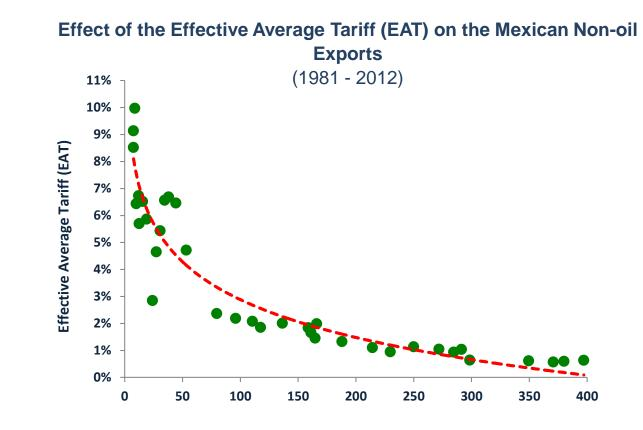
Country	Goods Trade Deficit	Percentage of US Deficit
China	346.1	56%
UE	1061	17%
Japan	65.6	10.6%
Mexico	54.9	8.9%



Average Most Favored Nation duties by product group (percentage, 2015)

Crown	United States	
Group	MFN	
Animal products	2.2%	
Dairy products	17.2%	
Fruit, vegetables, plants	4.7%	
Coffee, tea	3.3%	
Cereals & preparations	3.0%	
Oilseeds, fats & oils	7.3%	
Sugars and confectionery	11.7%	
Beverages & tobacco	18.6%	
Cotton	4.8%	
Other Agricultural products	1.0%	
Fish & fish products	0.8%	
Minerals & metals	1.8%	
Petroleum	1.3%	
Chemicals	2.8%	
Wood, paper, etc	0.5%	
Textiles	7.9%	
Clothing	12.0%	
Leather, footwear, etc.	3.8%	
Non-electrical machinery	1.2%	
Electrical machinery	1.7%	
Transport equipment	3.1%	
Manufacturers, n.e.s.	2.5%	
Weighted Average	2.8%	





Non-oil Exports (billion USD)





Tel. +52 (55) 5985 6618 Fax. +52 (55) 5985 6628 <u>http://www.sai.com.mx/</u>

Prol. Paseo de la Reforma 600-010B Col. Santa Fe Peña Blanca, México D.F. 01210